

City of Auburn

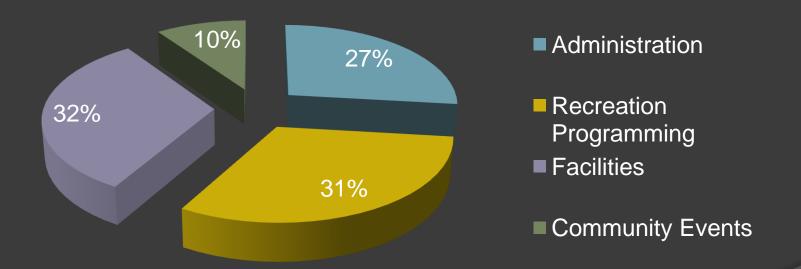
#### Recreation Department

Presented by: Sabrina Best - Recreation Director

# BUDGET PRESENTATION FY18

#### FY18 Recreation Budget Overview

#### **Recreation Budget Breakdown**



Blue = Increase Red = Decrease

### **Budget Drivers**

#### •Regular Salaries - Increased by 13%

Administrative Assistant position to full time capacity 50% out of Special Revenues

Recreation Specialist 50% out of Ingersoll and 25% out of Special Revenues

#### Sal-Rec Part-Time - Decreased by 21%

Moved customer service funds to Regular Salaries

#### •OT - Regular - Increased by 100%

This account was added to include OT pay for the newly reclassified nonexempt salary positions (Recreation Specialist), as a result of the new federal overtime rule.

Blue = Increase Red = Decrease

### Budget Drivers cont.

#### •PS - General - Increased by 78%

Adjusted to include registration software system annual dues

#### Medical Supplies - Increased by 100%

This account was added to supply the building with safety medical supplies for employees

#### •Community Programs – Increased 112%

Increased to include Arts & Culture Programs

#### Budget Drivers cont.

#### Increases due to Senior Center Project

- Office Supplies Increased by 15%
- •Janitorial Supplies Increased by 54% \*

  \*Also reflects anticipated increase of Newly Renovated Hasty Community Center
- •MV Sup Gas & Oil Increased by 18%
- Utilities Electricity Increased by 28%
- Utilities Natural Gas Increased 19%
- Utilities Water/Sewer Increased by 30% \*

\*Also reflects 19% increase in Water

#### Budget Drivers cont.

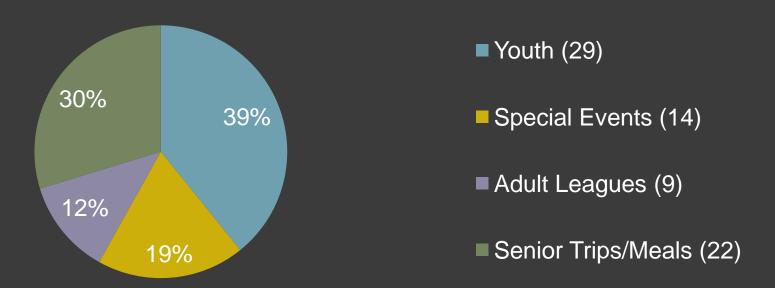
#### Adjustments to reflect historical usage

- Longevity Bonus Decrease by 100%
   There is no employee longevity bonus due this fiscal year
- Communication Telephone Increased 6%
- •Repairs Building Decreased 19%
- •Repairs Equipment Decreased 92%

  Decrease to reflect projected usage
- •Comm Postage Decreased 35%
- Dues & Subscriptions Increased 17%

### Snap Shot of Today's Rec

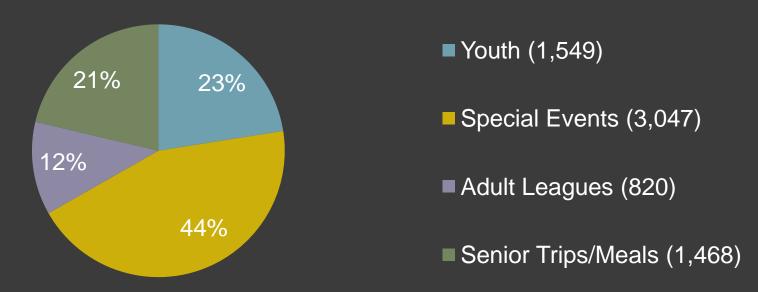
### Recreation Programs Breakdown



Currently Offering 74 programs

#### Snap Shot of Today's Rec

### Recreation Programs Participation Breakdown



Total Participants
Engaged 6,884

### Snap Shot of Today's Rec

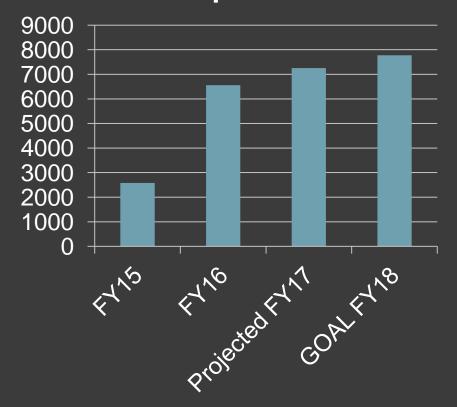
#### **Recreation Programs Financial Breakdown**



Numbers based of 2016 calendar year ACTUAL numbers

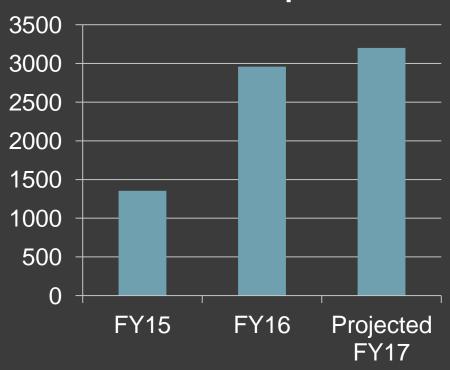
#### Performance Measures

## Year to Year Participation Comparison



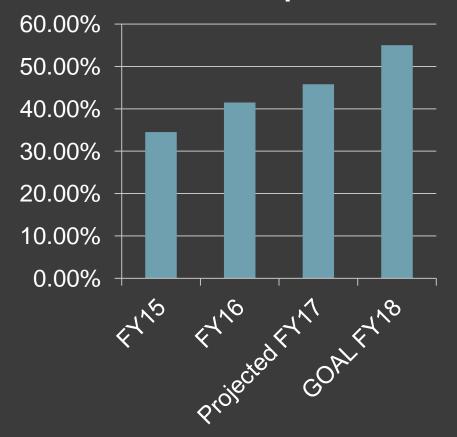
#### Workload Indicators

### Year to Year Registrations Processed Comparison



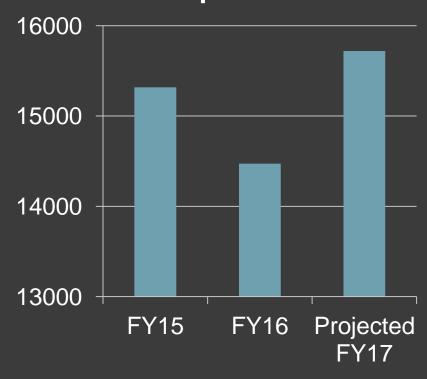
#### Performance Measures

### Year to Year Facility Utilization Comparison



#### Workload Indicators

### Year to Year Staff Hours Comparison



### Remember When....

